Surname	Centre Number	Candidate Number
Other Names		0



GCSE

3300U50-1



MONDAY, 11 NOVEMBER 2019 – AFTERNOON

MATHEMATICS UNIT 1: NON-CALCULATOR HIGHER TIER

1 hour 45 minutes

ADDITIONAL MATERIALS

The use of a calculator is not permitted in this examination. A ruler, a protractor and a pair of compasses may be required.

INSTRUCTIONS TO CANDIDATES

Use black ink or black ball-point pen. Do not use gel pen or correction fluid.

You may use a pencil for graphs and diagrams only.

Write your name, centre number and candidate number in the spaces at the top of this page.

Answer all the questions in the spaces provided.

If you run out of space use the additional page at the back of the booklet. Question numbers must be given for all work written on the additional page.

Take π as 3·14.

INFORMATION FOR CANDIDATES

You should give details of your method of solution when appropriate.

Unless stated, diagrams are not drawn to scale.

Scale drawing solutions will not be acceptable where you are asked to calculate.

The number of marks is given in brackets at the end of each question or part-question.

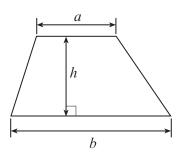
In question **10**, the assessment will take into account the quality of your linguistic and mathematical organisation, communication and accuracy in writing.

For Examiner's use only		
Question	Maximum Mark	Mark Awarded
1.	4	
2.	5	
3.	4	
4.	3	
5.	4	
6.	6	
7.	3	
8.	7	
9.	3	
10.	9	
11.	4	
12.	4	
13.	4	
14.	3	
15.	5	
16.	4	
17.	4	
18.	4	
Total	80	

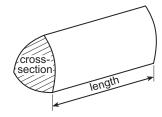


Formula List - Higher Tier

Area of trapezium = $\frac{1}{2}(a+b)h$

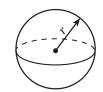


Volume of prism = area of cross-section × length



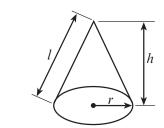
Volume of sphere = $\frac{4}{3}\pi r^3$

Surface area of sphere = $4\pi r^2$



Volume of cone = $\frac{1}{3}\pi r^2 h$

Curved surface area of cone = πrl

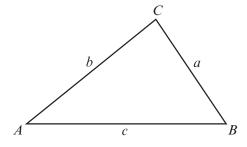


In any triangle ABC

Sine rule
$$\frac{a}{\sin A} = \frac{b}{\sin B} = \frac{c}{\sin C}$$

Cosine rule $a^2 = b^2 + c^2 - 2bc \cos A$

Area of triangle = $\frac{1}{2}ab \sin C$



The Quadratic Equation

The solutions of $ax^2 + bx + c = 0$ where $a \ne 0$ are given by $x = \frac{-b \pm \sqrt{(b^2 - 4ac)}}{2a}$

$$x = \frac{-b \pm \sqrt{(b^2 - 4ac)}}{2a}$$

Annual Equivalent Rate (AER)

AER, as a decimal, is calculated using the formula $\left(1+\frac{i}{n}\right)^n-1$, where i is the nominal interest rate per annum as a decimal and n is the number of compounding periods per annum.



3300U501 03

1.	The	exterior angle of a regular polygon is 36°.	
	(a)	How many sides does the polygon have?	[2]
	(b)	Calculate the sum of all the interior angles of this regular polygon.	[2]

(a) Describe fully the single transformation that transforms triangle A onto triangle B. 2. [2] 6 5 В Α 3 2 **-**3 -2 0 2 3 -2 -3 -5 -6



© WJEC CBAC Ltd.

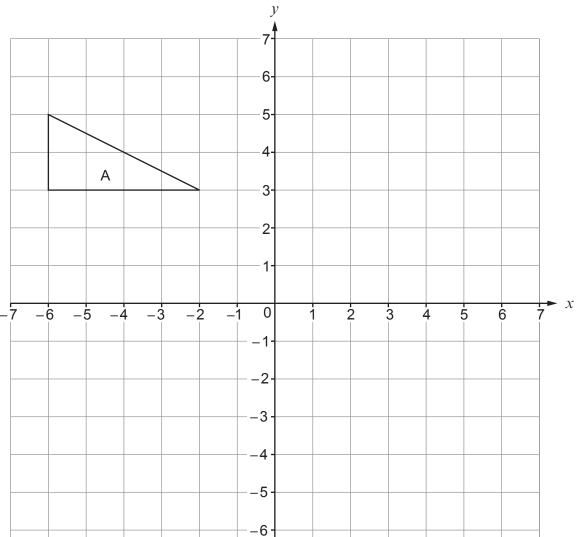
(3300U50-1)

Examiner only

[2]

Translate triangle A using the column vector $\begin{pmatrix} 5 \\ -6 \end{pmatrix}$. (b)





(ii)	Write down the column vector that will reverse the translation in part (i).	[1]

Examine
only

1st term =		2nd t	erm =		3rd term =	
(b) Write down a			n for the n th term of		lowing sequence.	
	5,	11,	17,	23,		



4. Circle the correct answer for each of the following.

(a) 81 =

[1]

3³

93

94

18²

34

(b)
$$2.15 =$$

[1]

32.5

10.5

40.84101

30.84101

32.1

(c)
$$(12.96)^{\frac{1}{2}} =$$

[1]

6.48

3.6

4.32

3.3

2.16

- Using only a ruler and a pair of compasses, construct a triangle PQR, so that it satisfies **both** of the following conditions: 5. (a)
 - $P\hat{Q}R = 60^{\circ}$, $P\hat{Q} = 7 \text{ cm}$.

Side QR has been drawn for you.

[2]



(b) Using only a ruler and a pair of compasses, construct a line from the point A that is perpendicular to the line LM. [2]

A •

3300U50

ô.	Dylan is having a weekend break in Wrexham. The probability that he will visit <i>Erddig Gardens</i> is 0·7. The probability of Dylan going to the <i>Bersham Heritage Centre</i> is independent of him visit <i>Erddig Gardens</i> .	ing
	The probability that he visits <i>Erddig Gardens</i> and goes to the <i>Bersham Heritage Centre</i> is 0:	28.
	(a) Complete the following tree diagram.	[4]
	Goes to Bersham Heritage Centre	
<	Visits Erddig Gardens Does not go to Bersham Heritage Centre	
	Goes to Bersham Heritage Centre Does not visit Erddig Gardens	
	Does not go to Bersham Heritage Centre	
	(b) Calculate the probability that Dylan visits Erddig Gardens but does not go to the Bersh. Heritage Centre.	am [2]



7. In the following formulae, each measurement of length is represented by a letter.

Consider the dimensions implied by the formulae.

For each case, write down whether the formula could be for a **length**, an **area**, a **volume** or **none of these**.

The first one has been done for you.

[3]

<u>Formula</u>

Formula could be for

 $3.14r^2 - dw$

area

 $w^3 + r^2 d$

.....

3w + 2d + h

.....

 $dhr + 5d^3$

.....

 $4d + \pi r^2$

.....

 $\frac{dwh}{r}$

.....

(a) Factorise $x^2 + 4x$	-21 . Hence, solve $x^2 + 4x - 21 = 0$.	[3]
(b) Solve the equatio	$\frac{2x-3}{5} + \frac{4x+5}{2} = \frac{11}{2} .$	[4]
	2 2	



A cuboid has dimensions of 40 mm, 25 mm and 12 mm. 9. All of these measurements are correct to the nearest mm.

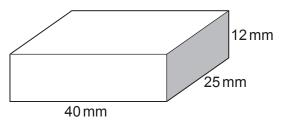


Diagram not drawn to scale

Four of these cuboids are stacked together as shown below.

Write down the **greatest** possible value of length a.

Give your answer in mm.

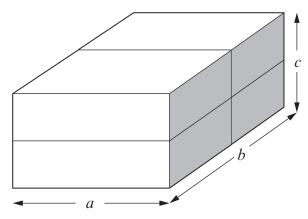


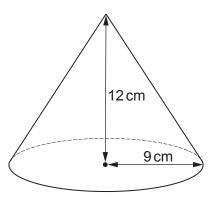
Diagram not drawn to scale

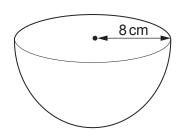
	Give your answer in mm.	[1]
(b)	Calculate the greatest possible value of length b . Give your answer in mm.	[1]
		· · · · · · ·

Calculate the **least** possible value of length c. Give your answer in mm. [1]

10.	n this question, you will be assessed on the quality of your organisation, communication ar	nd
	accuracy in writing.	

The diagrams below show a solid cone and a solid hemisphere.





Diagrams not drawn to scale

The cone has a base radius of 9 cm and a vertical height of 12 cm. The hemisphere has a radius of 8 cm.

You should express any areas in terms of π . You must show all your working.	[7 + 2 OCW]



15 Examiner only **11.** The illuminance of light, I, from a lamp depends on the distance, d, from the lamp. The unit used to measure the illuminance of light is the lux. It is known that I is inversely proportional to the square of d. Carys has a desk lamp in her room. For her lamp, Carys measures the illuminance, I, to be 5 lux when the distance, d, is 2 m. What is the illuminance of light from this lamp at a distance of 0.5 m? [4]



12. The points *A*, *B*, *C* and *D* lie on the circumference of a circle. The straight line *EDF* is a tangent to the circle at *D*.

 $\widehat{BAC} = x$ and $\widehat{CDE} = 2x$, where x is measured in degrees.

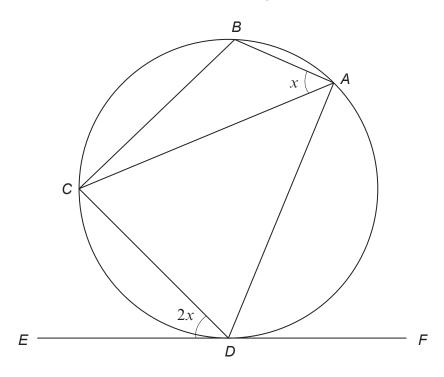


Diagram not drawn to scale

Find the size of \widehat{BCD} in terms of x . Express your answer in its simplest form. You must give a reason for each step of your solution. [4]



Examine
only

		$6x(8x + 1) - 3(4x + 1)(4x - 1) \equiv 6x + 3.$	
•••••			
• • • • • • • • • • • • • • • • • • • •			
•••••			
•••••			• • • • •
(b)	Hence, write do	wn the value of x for which $6x(8x + 1) - 3(4x + 1)(4x - 1) = 0$.	
(b)	Hence, write do	wn the value of x for which $6x(8x + 1) - 3(4x + 1)(4x - 1) = 0$.	
(b)	Hence, write do	wn the value of x for which $6x(8x + 1) - 3(4x + 1)(4x - 1) = 0$.	
(b)	Hence, write do	wn the value of x for which $6x(8x + 1) - 3(4x + 1)(4x - 1) = 0$.	
(b)	Hence, write do	wn the value of x for which $6x(8x + 1) - 3(4x + 1)(4x - 1) = 0$.	
	Hence, write do	wn the value of x for which $6x(8x + 1) - 3(4x + 1)(4x - 1) = 0$.	



© WJEC CBAC Ltd.

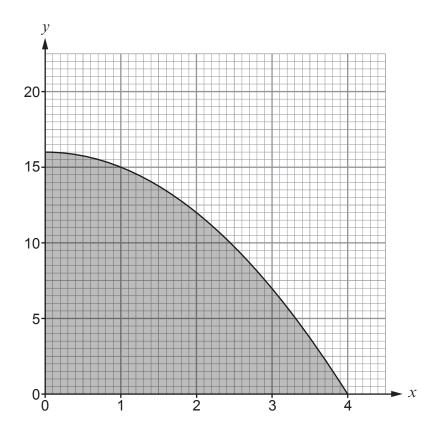
(a)	Express 0·475	as a fraction.			[2]
•••••					
	Circle the corr	ect answer for th	e following statem	ant	[11]
(b)	Circle the correction $16^{-\frac{3}{4}}$ is equal to -12		e following statemo	ent. 1 12	_16·75
(b)	$16^{-\frac{3}{4}}$ is equal t	to		1	
	16 ^{-3/4} is equal t	to	-8	<u>1</u> 12	
	16 ^{-3/4} is equal t	to	-8	<u>1</u> 12	− 16·75
	16 ^{-3/4} is equal t	to	-8	<u>1</u> 12	− 16·75
	16 ^{-3/4} is equal t	to	-8	<u>1</u> 12	− 16·75
	16 ^{-3/4} is equal t	to	-8	<u>1</u> 12	− 16·75
	16 ^{-3/4} is equal t	to	-8	<u>1</u> 12	− 16·75



•	. Simplify	Ex
	$(2+\sqrt{5})^2 - \frac{\sqrt{500}}{(\sqrt{5})^3}$	
	and indicate whether your answer is rational or irrational.	[5]
	The answer is: rational	
	irrational	



16. The graph of $y = 16 - x^2$ has been drawn below, for values of x from x = 0 to x = 4.



(a) Use the trapezium rule, with the ordinates x = 0, x = 1, x = 2, x = 3 and x = 4, to estimate the area of the shaded region shown above. [3]



(b)	The area can be estimated again, using ordinates at every half unit, namely $x = 0$, $x = 0.5$, $x = 1$, $x = 1.5$, $x = 2$, $x = 2.5$, $x = 3$, $x = 3.5$ and $x = 4$.
	Without calculating the new area, tick one of the following boxes.
	The new area will be equal to the estimated area found in part (a).
	The new area will be greater than the estimated area found in part (a).
	The new area will be less than the estimated area found in part (a).
	You must give a reason for your answer. [
Simp	plify the following expression. $\frac{2x^2 - 13x + 20}{2x - 8}$
Simp	



3.	Sixteen balls are placed in a bag. Ten of the balls are green and six are yellow. Two balls are selected at random and not replaced.				
	Benjamin states that the probability of selecting two balls of the same colour is equal to the probability of selecting two balls of different colours .				
	Is Benjamin correct? You must show all your working to justify your answer. [4]				
	END OF PAPER				



Question number	Additional page, if required. Write the question number(s) in the left-hand margin.	Exa
	The the question number (e) in the feet number is a significant	┪
		1





